SAVANT CUSTOM REMOTE

A personalized experience for every user in your home





Swipe or tap to access Settings

Tap and hold to reorder Services



útv

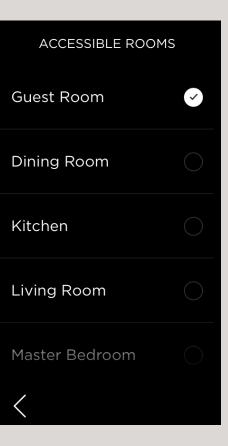





Swipe or tap to access Scenes

Add Room Images for intuitive navigation

Voice Button supports Siri on IP controlled Apple TV



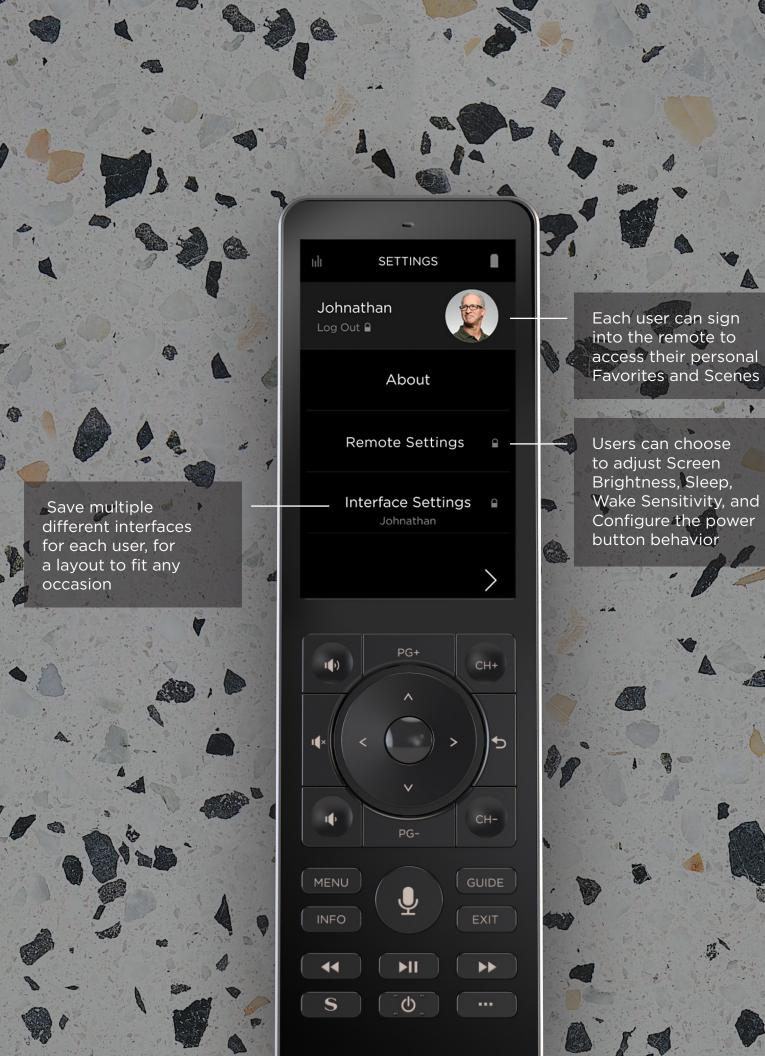


CHOOSE YOUR ROOMS

Select the rooms each user interface can control. Keep the experience simple for guests, set up a remote for the kids, or enable all rooms for full control of your home right from the palm of your hand.

MANAGE YOUR HOME SCREEN

Show, hide, or reorder services, add favorite channels or Scenes to your home screen, and change them whenever you like to best suit your usage.



INTERFACE LOCK When locked, this option will place all editable interface elements behind a PIN code for protection. Locked Unlocked CLOCK 12 Hour 24 Hour

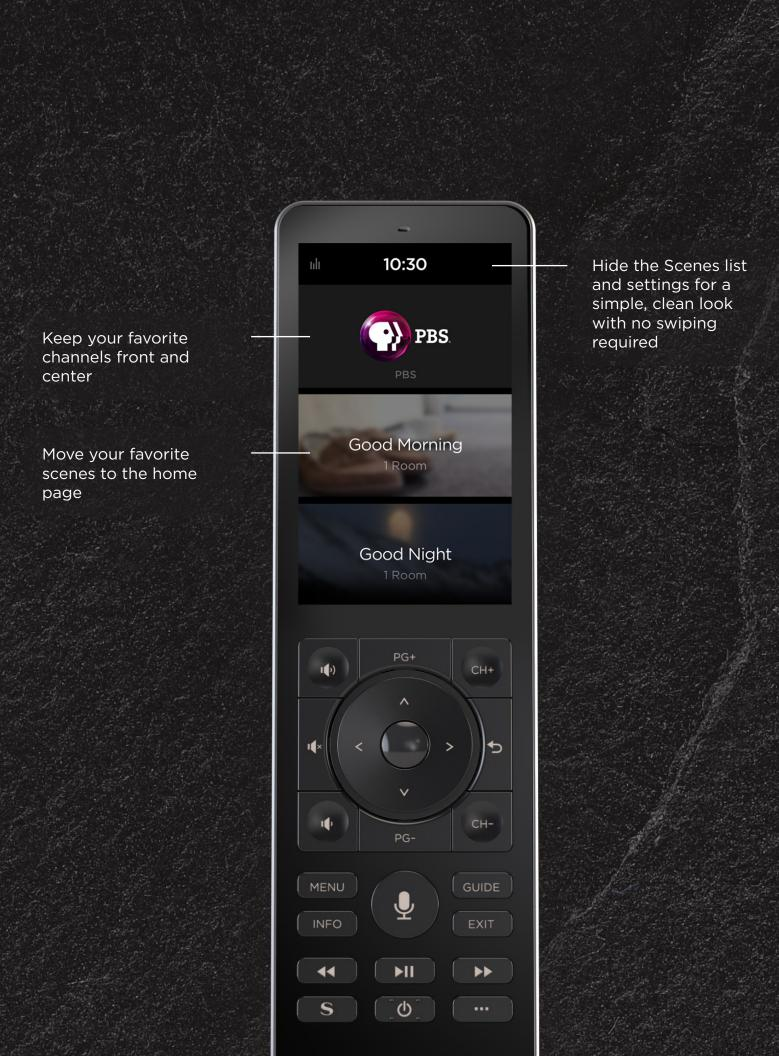
1. 10

LOCK IT DOWN

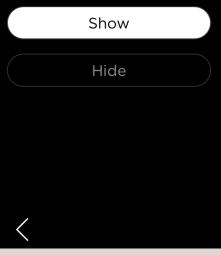
Settled on a layout that works perfectly for you and don't want it to change? Add a PIN to lock remote settings.

CLOCK

A clock is now displayed at the top of the home screen, available in both 12 hour and 24 hour modes.



menu and moves the Settings menu to the On Off TEXT LABELS When text labels are enabled, there will be an additional text label below the Service icons.



SINGLE SCREEN

SUPER SIMPLE

Turn on Single Screen mode to eliminate the need to swipe back and forth. Access all Scenes, services, and favorites right from the Home page.

Only Icons

Love our icon design? Hate reading? Hide all text labels for a super clean, minimalist experience. SAVANT.COM/CUSTOM-REMOTE



savant.com

© 2021 Savant Systems, Inc. All rights reserved